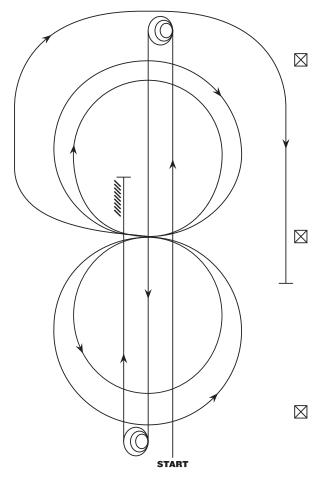


Mandatory Marker along Fence or Wall: The judge shall indicate with markers on arena fence or wall the center of pattern. Judge shall also place markers on fence or wall at least 50' from each end of the arena.

Ride pattern as follows: Trot to center of arena and stop or walk before departure. Start pattern facing toward judge.

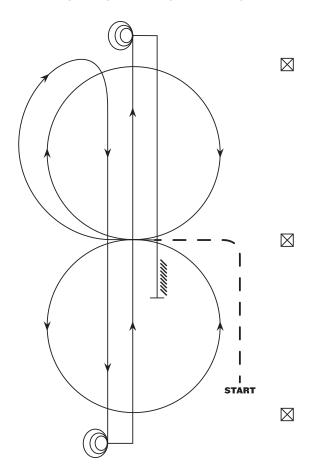
- Beginning on right lead, complete three circles to the right the first two large and fast; the third one small and slow. Change leads at center of arena.
- Complete three circles to the left the first two large and fast; the third one small and slow. Change leads at center of arena.
- 3. Begin a large circle to the right, but do not close this circle. Run down center of arena, past the end marker, and do a sliding stop.
- 4. Complete 3 1/2 spins to the right.
- Run up center of arena to the opposite end, past the end marker, do a sliding stop.
- 6. Complete 3 1/2 spins to the left.
- Run back to the middle of the arena, past the center marker, and do a sliding stop. Back up at least 10 feet. Hesitate to show completion of pattern.



Mandatory Marker along Fence or Wall: The judge shall indicate with markers on arena fence or wall the center of pattern. Judge shall also end place markers on fence or wall at least 50' from each end of the arena.

Ride pattern as follows:

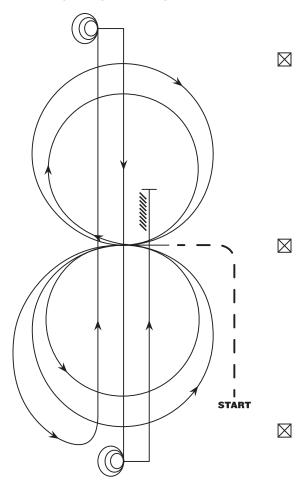
- 1. Run up center of arena past the end marker and do a sliding stop.
- 2. Complete 3 1/2 spins to the left.
- Run down to opposite end of arena, past the end marker and do a sliding stop.
- 4. Complete 3 1/2 spins to the right.
- Run past the center marker and do a sliding stop. Back at least 10 feet. Complete 1/4 turn to the left; hesitate.
- Beginning on right lead, complete two circles to the right the first one small and slow, the second one large and fast. Change leads at center of arena.
- Complete two circles to the left the first one small and slow, the second one large and fast. Change leads at center of arena.
- Begin a large circle to the right but do not close this circle. Run down
 the right side of the arena, past the center marker and do a sliding
 stop at least 20 feet from the fence. Hesitate to show completion of
 pattern.



Mandatory Marker along Fence or Wall: The judge shall indicate with markers on arena wall or fence the center of pattern. Judge shall also place markers on fence or wall at least 50' from each end of the arena.

Ride pattern as follows: Trot to center of arena and stop or walk before departure. Start pattern facing toward judge.

- Beginning on right lead, lope one circle to the right. Change leads at center of arena.
- 2. Complete one circle to the left. Change leads at center of arena.
- Begin a circle to the right, but do not close this circle. Run down center of arena, past the end marker, and do a sliding stop.
- 4. Complete 3 1/2 spins to the right.
- 5. Run up to other end of arena, past the end marker, do a sliding stop.
- 6. Complete 3 1/2 spins to the left.
- Run past the center marker and do a sliding stop. Back at least 10 feet. Hesitate to show completion pattern.

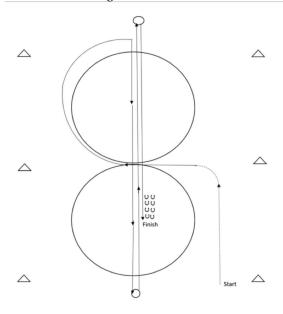


Mandatory Marker along Fence or Wall: The judge shall indicate with markers on arena wall or fence the center of pattern. Judge shall also place markers on fence or wall at least 50' from each end of the arena.

Ride pattern as follows: Trot to center of arena and stop or walk before departure. Start pattern facing toward judge.

- Beginning on left lead, complete two circles to the left the first one large and fast, the second one small and slow. Change leads at center of arena.
- Complete two circles to the right the first one large and fast, the second one small and slow. Change leads at center of arena.
- Begin a circle to the left, but do not close this circle. Continuing around the end of arena, run up the center, past end marker, and do a sliding stop.
- 4. Complete 3 1/2 spins to the left.
- Run down to other end of arena, past the end marker, and do a sliding stop.
- 6. Complete 3 1/2 spins to the right.
- Run past the center marker and do a sliding stop. Back at least 10 feet. Hesitate to show completion pattern

Ranch Horse Reining Pattern #1



Trot to center of Arena, Stop. Start pattern facing towards Judge.

- Beginning on the right lead Lope one circle to the right, Change Leads to the left.
- Complete one circle to the left, Change leads to the right and go to the top of arena.
- 3. Run down center of arena past the end marker and come to stop.
- 4. Complete 1 ½ spins to right
- 5. Run to the other end of the arena, past the end marker and come to a stop.
- 6. Complete 1 1/2 spins to the left.
- 7. Run past the center marker, stop, back 10 feet.
- 8. Hesitate to complete pattern.